Leprosy Information, Education, and Communication (IEC) Materials Pretest Results

Anacio, Danesto B. Tomin, Junelyn T. Lawan, Ferdinand D.

Funded by:Department of HealthCordillera Administrative Region

September 2012

TABLE OF CONTENTS

FRONT PAGE TABLE OF CONTENTS ACKNOWLEDGEMENTS	i ii iii
INTRODUCTION	1
METHODOLOGY The Pretest Background Sheet The Pretest Data Sheet Pretest Summary of Results Sheet	1 1 2 3
LEPROSY IEC MATERIALS PRETEST RESULTS PRETEST ROUND 1 Round 1 - Background Sheets Round 1 - Poster 1 Round 1 - Poster 2 Round 1 - Leaflet Round 1 - Sticker Round 1 - Pretest Summary Results PRETEST ROUND 2 Round 2 - Background Sheets Round 2 - Poster 1 Round 2 - Poster 2 Round 2 - Leaflet Round 2 - Sticker Round 2 - Pretest Summary Results	4 4 5 6 9 13 18 19 21 21 21 22 25 29 34 36
REFERENCES	38
MOST RECENT VERSION OF IEC MATERIALS BASED FROM 3 ROUNDS OF PRETESTING	39

ACKNOWLEDGEMENTS

This report has been made possible through the funds provided by the Department of Health – Cordillera Administrative Region during the term of University of the Cordilleras Vice President for Research and Special Projects, Dr. Ruben C. Umaly.

The researchers are eternally grateful for the assistance and presence of the following personnel and departments for the outputs in this manuscript:

- Ms. Rosella Camte-Bahni and Ms. Diana Palangchao of CHD-DOH CAR for constant and sustained suggestions in improving the IEC materials.
- Mr. Leslie Reyes for lay-outing results from the 1st and 2nd pretests
- Mr. Cezario Joel Espejo for initial lay-outs of the IEC materials.
- Mr. Jonathan Villalobos for drawing most of the images in the IEC materials.
- Mr. Joshua Andres for drawing the sneezing image in the leaflet.
- Ms. Sherryl Lyn Tomin for documenting the researchers in the 2nd pretest round
- Participants in barangay Bineng in La Trinidad, and students of Benguet State University (BSU) who participated in the 1st round of pretests.
- Participants in Bangued, Abra for the 2nd round of pretests.
- Comments from previous research team members, Mr. Abner Lawangen and Ms. Ruby Estepa
- University of the Cordilleras

INTRODUCTION

Conclusions derived from an earlier report entitled "Developing Evidence-based Leprosy Information, Education, and Communication (IEC) Materials for the Cordillera Administrative Region (CAR): A Formative Research Report" were the basis of crafted IEC materials for this current manuscript. It is hoped that these IEC materials will convey the truth about leprosy, and set constituents in the Cordilleras free from the stigmatic prison created by misconceptions about leprosy.

Two posters, one leaflet, and one sticker were initially crafted in August 2012. Further analysis however, prompted the improvement of the initial IEC materials. Improving the materials required pretesting to determine if it was generally understood and acceptable by the public. This report thus presents the methods and results obtained from pretesting the materials in CAR.

METHODOLOGY

The purpose and objectives of the IEC pretest were presented beforehand to participants to provide focus on the pretesting discussions. Neither force nor deceit was applied to encourage the participants to partake in the study.

Text and picture of each IEC material were tested separately. Text was first covered by a piece of paper, as images were shown to participants for comments. The text was revealed later on to induce further comments.

A minimum of 10 respondents were interviewed in each round before making revisions. Respondents were interviewed either individually or as a group. Before interviews, it was emphasized that the researchers are testing the materials, and not the respondents.

Several forms were used to help organize and gather data during pretesting:

- 1. The pretest background sheet
- 2. The pretest data sheet
- 3. The pretest summary of results sheet

The Pretest Background Sheet

This sheet helped keep track of two things: (1) Details: Pretesting generated many details on how to improve the materials; and (2) Pretest participant characteristics: Summarized those who participated in the pretests. Information about each respondent was recorded on the pretest background sheet before the interview was over. An example of the pretest background sheets for individual and group respondents is shown:

<i>Topic:</i> <u>Leprosy IEC Materials</u> <i>Region/Location:</i>	Date Inter	rviewer(s):P	retest R	ound	·		
Resp. No.	Educational Level		Sex		Age		l about before?
	Low- literate	Literate	Μ	F		Yes	No
Total							

Table 1. Pretest Background Sheet (Individual)

Table 2. Pretest Background Sheet (Group)

Topic: Leprosy IEC Materials Region/Location:	Date: Facilitator an	st Roun	d:		-	
Description of gr	roup (Notes)	S	ex	Heard about leprosy before?		
		# M	# F	Yes	No	
Total						

The Pretest Data Sheet - Individual

After filling up the Pretest Background Sheets, the Pretest Data Sheet was used according to the following steps:

- First, each respondent was assigned a number as referenced from the Pretest Background Sheet.
- Images were shown first and any text was covered. Occasionally, the facilitator emphasized feedback from images alone, and reminded participants to disregard texts.
- Next, the text was revealed and opinions were then asked. It was also indicated if the respondent read the accompanying text, or if the respondent heard the text read aloud by the interviewer.
- The respondent's feelings about the message and suggestions for improvements were recorded.
- After the pretest team completed a round of pretests, responses were carefully reviewed to determine whether the picture and text are OK or Not OK.
- A response to a picture was considered OK if the respondent correctly described all major elements in the illustration, was comfortable with the picture, and suggested no changes. Similarly, a response to the text is OK if the respondent correctly stated the meaning of the text and was satisfied with the way the message is stated. Otherwise, a response was "Not OK" if there were doubts, suggestions and comments, or if the respondent did not like the picture, even if the respondent correctly identified all elements of the picture.

Table 3. Pretest Data Sheet (Individual)

Regio	n/Location:	Interviewer((s):					
	About images About text		How do you feel about the picture? What	How do you feel about the text?				evise 'ext
Res. No.	s. What do you What do the	would you change?	What would you change?	Yes	No	Yes	No	
		R/H						

Material:(each IEC material will have separate sheets) *Date*:____*Pretest Round*:____ *Region/Location*: *Interviewer(s)*:

The Pretest Data Sheet - Group

Group pretesting is similar to focus group discussions; a facilitator leads the discussion using a set of questions shown below:

Table 4. Pretest Data Sheet (Group)

Material: (each IEC m	aterial will have separate sheets) Date:	Pretest Round:
Region/Location:	Facilitator and Note taker:Group #:	# of Participants:
	Ouestions	

1. What is the illustration trying to convey?

2. (Text shown) What does the text mean, in your own words?

3. Do the words match the pictures? Why or why not?

4. Are there any words in the text you do not understand? Or words that you think others might have trouble reading or understanding? Which ones? (If so, explain the meaning and ask respondents to suggest other words that can be used to convey that meaning.)

5. Are there sentences or ideas that are not clear? (If so, have respondents show you what they are. After explaining the intended message, ask the group to discuss better ways to convey the idea.)

6. Do you think the material is asking you to do anything in particular? What? Any overall information that you learned from seeing this material

7. What can be done to make this material better? Further comments and suggestions? Comparisons with other materials?

For the sticker, only text was pre-tested.

Pretest Summary of Results Sheet

The pretest summary of results sheet indicated changes needed to the texts and/or visuals to increase message comprehension and acceptability.

Table 5. Pretest Summary of Results Sheet

Material: (each type will have separate sheets)*Date:_____ Pretest Round:_____*

Region/Location:		Interviewer(s):	
Image/Message	Total		
Number/Code	Interviewed		Suggested C

LEPROSY IEC MATERIALS PRETEST RESULTS

PRETEST ROUND 1

Currently, two rounds of pretests were done. The first round was done in August 30-31, 2012 with mostly native *Ibalois* from barangay Bineng, La Trinidad. A group of Kalinga students, in addition to an Ifugao native, studying at the Benguet State University were also consulted. Results from the said pretest are presented using tables in the following pages.

Pretest Round 1 - Pretest Background Sheet (Individual)

Topic: Leprosy IEC Materials	Date: 30-31 Aug.
Region/Location: La Trinidad, Benguet	Interviewer(s): JTT/DBA

Resp. No.	Educatio	Educational Level		ex	Age	Heard about leprosy before?		
	Low- literate	Literate	Μ	F		Yes	No	
1. barangay captain		/	/		50+	/		
2. lady in store	/			/	64	/		
3. resort manager		/		/	30+	/		
4. middle-aged lady in resort	/			/	47	/		
5. retired army man		/	/		60+	/		
6. Ifugao student		/	/		19	/		
Total	2	4	3	3		6		

Pretest Round 1 - Pretest Background Sheet (Group)

<i>Topic:</i> <u>Leprosy IEC Materials</u> <i>Region/Location:</i> La Trinidad, Benguet Description of group	<i>Date:</i> 30-31 Aug. <i>Facilitator and Note</i> (Notes)	taker: JTT/		lep	d about rosy core?
		#M	# F	Yes	No
1. Middle-aged women in barangay Bineng	g, La Trinidad	0	3	3	0
2. Kalinga students studying at Benguet Sta	ate University (BSU)	2	2	4	0
Total		2	5	7	0

Haan tayo isuda nga adayuan, Tulungan tayo isuda nga agpakonsulta iti asideg a health center.



Maysa nga proyekto ti DOH-Center for Health Development, CAR BGH Compound, Baguio City, Philippines Tel.: (074) 443-4858, 442-8096 Fax: (074) 444-8379

POSTER 1 (1st Prestest round)

Pretest Data Sheet (Poster1 – low-literate)

Topic:Leprosy IEC MaterialsDate:31 August 2012Pretest Round:1Region/Location:Bineng, La Trinidad, BenguetInterviewer(s):JTT/DBA

Regia	on/Location: Bin	eng, La Trinidad, B	enguet Interviewe	r(s): JTT/DBA				
	About	About text	How do you feel What would you			vise	Rev	
	images		about the picture	change?	Pict	ure	Те	ext
Res. No.	What do you see?	What do the words mean to you? Message?	and/or words? Do words match pictures?	(Confusing, not understandable ideas or sentences)	Yes	No	Yes	No
2	man w/ back shown	H	the disease should not be brought to the community	further explanation needed		/	/	
4	man with an inborn condition	R&H ok	Ok	Ok	/		/	

Pretest Data Sheet (Poster1 – literate)

Kegia	on/Location: Bin About	eng, La Trinidad, B About text	enguet <i>Interviewer</i> How do you feel	r(s): JTT/DBA What would you	Rev	vise	Re	vis
	images	About text	about the picture	change?	Pict	ture	Те	ext
Res. No.	What do you see?	What do the words mean to you? Message?	and/or words? Do words match pictures?	(Confusing, not understandable ideas or sentences)	Yes	No	Yes	
1	"kaka asi" pitiful	R no comment	"kaka asi" pitiful	None		/	/	
3	Man with leprosy	R	ok	ok	/		/	
5	Man showing back	R	Man looks shy	ok		/	/	
6	Not clear, man	Ok R	No comment	Show whole person	,			
6	not clear, man	Ok	no comment	- Show whole person - indicate reason for disability	/			

Group 1 Pretest Answer Sheet (Poster1)

Date: 30 August 2012 Pretest Round: 1 Region/Location: Bineng, La Trinidad, Benguet # of Participants: 3 Facilitator and Note taker: JTT/DBA

Questions

1. What is/are the illustration/s trying to convey?

- someone not to approach

- man looks strong, needing no social support

2. (*Text shown*) What does the text mean, in your own words? - so there is medication for such disease

3. Do the words match the pictures? Why or why not?

- ok

4. Are there any words in the text you do not understand? Or words that you think others might have trouble reading or understanding? Which ones? (If so, explain the meaning and ask respondents to suggest other words that can be used to convey that meaning.) - no comment

5. Are there sentences or ideas that are not clear? (If so, have respondents show you what they are. After explaining the intended message, ask the group to discuss better ways to convey the idea.)

- no comment

6. Do you think the material is asking you to do anything in particular? What? Any overall information that you learned from seeing this material

- to help in consultation services

7. What can be done to make this material better? Further comments and suggestions? Comparisons with other materials?

- the material is not enough

- use Ilocano

- picture not enough for message of text

Group 2 Pretest Answer Sheet (Poster1)

Date: 31 August 2012	Region/Location: BSU, La Trinidad, Benguet
# of Participants: 4	Facilitator and Note taker: JTT/DBA
· ·	Questions

1. What is/are the illustration/s trying to convey?

- shy person

- needing help

- pitiful

- man in a dirty environment

2. (Text shown) What does the text mean, in your own words?

- "ketong" not familiar, "leprosy" preferred

3. Do the words match the pictures? Why or why not?

- text not jiving with image shown

- doesn not catch attention ("awan lang")

4. Are there any words in the text you do not understand? Or words that you think others might have trouble reading or understanding? Which ones? (If so, explain the meaning and ask respondents to suggest other words that can be used to convey that meaning.) - see no. 2

5. Are there sentences or ideas that are not clear? (If so, have respondents show you what they are. After explaining the intended message, ask the group to discuss better ways to *convey the idea.*)

- no comment

6. Do you think the material is asking you to do anything in particular? What? Any overall information that you learned from seeing this material

- the person should be helped

- leprosy is curable

7. What can be done to make this material better? Further comments and suggestions? *Comparisons with other materials?*

- the material is not enough

- use Ilocano (though not "deep" Ilocano)

- brief information about leprosy should be included, like symptoms

- preventive measures should be included

Tí Ketong ket Maagasan!

Amuwen dagitoy umuna nga sintomas:



Napudaw wenno nalabagga nga sikno/pantal nga ha-an makarikna nu ma-eggeman ken ha-an unay tubuan ti buok.

> Agpakonsulta iti health center tapnu maik-kan iti LIBRE nga agas.

Ag agas tapnu kudil ket sumaya-at.



Maysa nga proyekto ti DOH-Center for Health Development, CAR BGH Compound, Baguio City, Philippines Tel.: (074) 443-4858, 442-8096 Fax: (074) 444-8379

POSTER 2 (1st Prestest round)

Pretest Data Sheet (Poster2 – low-literate)

Topic:Leprosy IEC MaterialsDate:31 August 2012Pretest Round:1Region/Location:Bineng La Trinidad BenguetInterviewer(s):ITT/DBA

	About images	About text	How do you feel about the picture	What would you change?	Revise Picture		Revise Text	
Res. No.	What do you see?	What do the words mean to you? Message?	and/or words? Do words match pictures?	(Confusing, not understandable ideas or sentences)		No	Yes	No
2	a. skin? b. medicine c. infected hands and feet	H	- serious disease	 needs further explanation prefer Ilocano 	/		/	
4	"nataba nga saka, maib ibus nga ima" (fat feet, disintegrating fingers)	R&H Ok	- initial symptoms not clear	No comment	/			/

Pretest Data Sheet (Poster2 – literate)

Topic:Leprosy IEC MaterialsDate: 31 August 2012Pretest Round: 1

	About images	About text	How do you feel about the picture	What would you change?	Revise Picture		Revise Text	
Res. No.	What do you see?	words mean to words match sentences) words mean to you? Message? pictures?		Yes	No	Yes	No	
1	Complications	R	Pitiful	- Emphasize early symptoms - language in Ilocano	/			/
3	- Fire cracker injury - pills	R Not enough	No comment	 show whole body and emphasize symptoms use color indicate sequence check words 	/		/	
5	- hand not clear - complications	R Ok	Not clear	no comment	/			/
6	 symptoms not clear drugs disease on hands and feet 	R	No comment	No comment	/			/

Group 1 Pretest Answer Sheet (Poster2)

Date: 30 August 2012 *Pretest Round:* 1 *Region/Location:* Bineng, La Trinidad, Benguet # of Participants: 3 Facilitator and Note taker: JTT/DBA

Questions

1. What is/are the illustration/s trying to convey?

- "naputol nga ima" (severed hand) in an accident

- medicines

- dead feet and hands

- wounds

- pus

- pitiful

2. (*Text shown*) What does the text mean, in your own words? - message ok

3. Do the words match the pictures? Why or why not? - yes

4. Are there any words in the text you do not understand? Or words that you think others might have trouble reading or understanding? Which ones? (If so, explain the meaning and ask respondents to suggest other words that can be used to convey that meaning.) - none

5. Are there sentences or ideas that are not clear? (If so, have respondents show you what they are. After explaining the intended message, ask the group to discuss better ways to convey the idea.)

- no comment

6. Do you think the material is asking you to do anything in particular? What? Any overall information that you learned from seeing this material. - no comment

7. What can be done to make this material better? Further comments and suggestions? Comparisons with other materials?

- no comment

Group 2 Pretest Answer Sheet (Poster2)

Date: 31 August 2012 # of Participants: 4 *Region/Location:* BSU, La Trinidad, Benguet *Facilitator and Note taker:* JTT/DBA

Questions

1. What is/are the illustration/s trying to convey?

- symptoms

- allergy

- severe effects of skin disease

- hand showing in-born condition

2. (*Text shown*) What does the text mean, in your own words? - message ok

3. Do the words match the pictures? Why or why not? - yes

4. Are there any words in the text you do not understand? Or words that you think others might have trouble reading or understanding? Which ones? (If so, explain the meaning and ask respondents to suggest other words that can be used to convey that meaning.) - "sikno" and "pantal" not understood, "marka" preferred

5. Are there sentences or ideas that are not clear? (If so, have respondents show you what they are. After explaining the intended message, ask the group to discuss better ways to convey the idea.)

- X marks in illustrations not understood

6. Do you think the material is asking you to do anything in particular? What? Any overall information that you learned from seeing this material.

- maintain personal hygiene

- prevention better than cure

- consequences of disease

7. What can be done to make this material better? Further comments and suggestions? Comparisons with other materials?

- "nalabagga" should be spelled as "nalabbaga"

- impose a comparison of symptoms against normal skin

- font should be clear

- indicate name of drug

- emphasize symptoms

tong na ngem ha-an ag-agagas wenno uyek ti tao nga ada ke-M. Jeprae (KETONG) LEPROSY Daytoy ket sakit ti kudil nga Nu malang-ab mu ti baeng Mycobacterium leprae. Kas-ano nga maala gapu iti mikrobyo nga daytoy nga sakit? Anya ti ketong? ao nga ada leprosy na nga ha-an agagagas ti MDT ti MDT.

el Number: (074) 443-8096 to 97 BGH Compound, Baguio City Fax.: (074) 444-5255

MA-AGASAN T

LEPROSYI

kaasidegan nga health Nu ada pantal iti kudil center agpakonsulta. nga makita, idiay

isardang laeng ti panag agas nu



Maagasan kadi ti ketong?

Owen, ngem masapol nga

inaldaw nga agtomar ken

panggep ti panag

Damdamag

agas ti ketong

ken aglabagga ti isbo nu ag ag Mabalin nga ngumisit ti kudil marikna nga epekto ti agas, marikna nu ag al ala ti epekto ti MDT isunga haan agas. Normal dagitoy nga madanagan. Nu ada pay ibalakad ti health worker. Anya ti mabalin nga

worker wenno doctor. Manu nga bulan ti

ibaga nga dagus iti health

panag agasa ti ketong?

Umabot ti enem nga bulan wenno maysa nga tawen ti panag agas, depende iti kinagrabe ti sakit.

LEAFLET FRONT (1st Prestest round)

VIDT?

Printing Options

Ti ketong ket:

- Haan nga matawid wenno inheritance
- Haan maala ti anya man nga makan wenno lames
- Haan maala ti paglang languyan wenno pagdigusan
 - Haan maala ti pag
 - eggem iti sugat ti tao nga ada ketong na

Anya umuna nga

sintomas ti ketong? (1) Maysa wenno sumurok pay nga napudaw wenno nalabagga nga sikno/marka ti kudil nga;

LEAFLET INSIDE (1st Prestest round)




(2) haan makarikna nu ma eggeman; ken (3) haan tubuan ti buok, haan ag ling-et.



Anya agas ti ketong?

Multi Drug Therapy (MDT) laeng iti pinakamabisa nga agas na daytoy. Ited da daytoy nga **libre** iti ka asidegan nga barangay health station (BHS) ken rural health unit (RHU) idiay lugar yu.



Nu nag agas ti MDT iti manu nga domingo, ha-an en nga maka-alis iti daduma nga tao. Masapol tuloy tuloy ti panag agas ken palpasen ti inbaga ti health worker nga panawen ti panag agas tapnu sigurado nga maawan ti sakit.

Masapol ag agas tapnu:

- Haan maka alis ti daduma, lalo ti kapamilya
- Haan nga maawan ti panagrikna ti ku dil

- Maiwasan ti mabulag ken permanente nga nakadilat ti mata
 Maimoon noo monito dooiti
 - Maiwasan nga mapilko dagiti ramay ti ima ken saka
 - Maiwasan nga agrunot ti sugat

Agasan ti MDT ti ketong! Haan nga itulok nga madadael ti bagi!





		U	012 Pretest Rou enguet Interviewe					
	About images	About text	How do you feel about the picture	What would you change?	Rev Pict		Rev Te	
Res. No.	What do you see?	What do the words mean to you? Message?	and/or words? Do words match pictures?	(Confusing, not understandable ideas or sentences)	Yes	No	Yes	No
2	 not clear reddish skin tablets? complications 	H - leprosy can be cured	- some not clear	- needs oral explanation	/			/
4	 not clear skin patches? not clear rotting sking 	R&H - not appropriate with image	- symptoms not clear	 confusing medication facts not that important concentrate on ways to reduce complications "maysa wenno sumurok" clause confusing, directly mention presence of skin patches. show image of someone pouring hot water on skin without sensation 	1		1	

Pretest Data Sheet (Leaflet – low-literate)

Pretest Data Sheet (Leaflet – literate)

-		<i>Date:</i> 31 August 20 eng, La Trinidad, B	012 Pretest Ron enguet Interviewe					
-	About images	About text	How do you feel about the picture	What would you change?	Rev Pict		Rev Te	
Res. No.	What do you see?	What do the words mean to you? Message?	and/or words? Do words match pictures?	(Confusing, not understandable ideas or sentences)	Yes	No	Yes	No
1	 mode of transmission symptoms drugs? complications 	R - No comment	No comment	 picture of medicine not clear "Haan nga maka alis" clause not clear emphasize symptoms attention-catching front page needed 	/		/	

3	 blowing a galaxy skin disease "X" mark questionable pills complications 	- ok	R	 circle better than "X" marks, "X" means wrong revise skin patch without hair growth 	improve	/	/	
5	 bacteria? symptoms MDT complications 	- no comment	R	No comment	No comment	/		/
6	 breathing, exhaling bacteria skin disease drugs infected bones, skin disease 	R No comment		No comment	improve	/		/

Group 1 Pretest Answer Sheet (Leaflet)

Date: 30 August 2012 *# of Participants:* 3

Region/Location: Bineng, La Trinidad, Benguet *Facilitator and Note taker:* JTT/DBA

Questions

1. What is/are the illustration/s trying to convey?

a. spread of infection

b. reddish skin, others not clear

c. medication

d. rotting, pus

2. (Text shown) What does the text mean, in your own words?

- ok

3. Do the words match the pictures? Why or why not?

- not clear whether hair does not grow on skin patches or on whole body

4. Are there any words in the text you do not understand? Or words that you think others might have trouble reading or understanding? Which ones? (If so, explain the meaning and ask respondents to suggest other words that can be used to convey that meaning.)

- "baeng," "haching" preferred

5. Are there sentences or ideas that are not clear? (If so, have respondents show you what they are. After explaining the intended message, ask the group to discuss better ways to convey the idea.)

- symptoms and length of medication not clear

6. Do you think the material is asking you to do anything in particular? What? Any overall information that you learned from seeing this material?

- no comment

7. What can be done to make this material better? Further comments and suggestions? Comparisons with other materials?

- before and after pictures of medication

Group 2 Pretest Answer Sheet (Leaflet)

Date: 31 August 2012 # of Participants: 4 *Region/Location:* BSU, La Trinidad, Benguet *Facilitator and Note taker:* JTT/DBA

Questions

1. What is/are the illustration/s trying to convey?

a. "buga"

- expulsion of air

- presence of bacteria

b. skin symptoms

c. singed skin, scalded skin

d. rotting feet, hands are an in-born condition

2. (Text shown) What does the text mean, in your own words? - no comment

3. Do the words match the pictures? Why or why not? -yes

4. Are there any words in the text you do not understand? Or words that you think others might have trouble reading or understanding? Which ones? (If so, explain the meaning and ask respondents to suggest other words that can be used to convey that meaning.) - refer to suggestions

5. Are there sentences or ideas that are not clear? (If so, have respondents show you what they are. After explaining the intended message, ask the group to discuss better ways to convey the idea.)

- refer to suggestions

6. Do you think the material is asking you to do anything in particular? What? Any overall information that you learned from seeing this material?

- no comment

7. What can be done to make this material better? Further comments and suggestions? Comparisons with other materials?

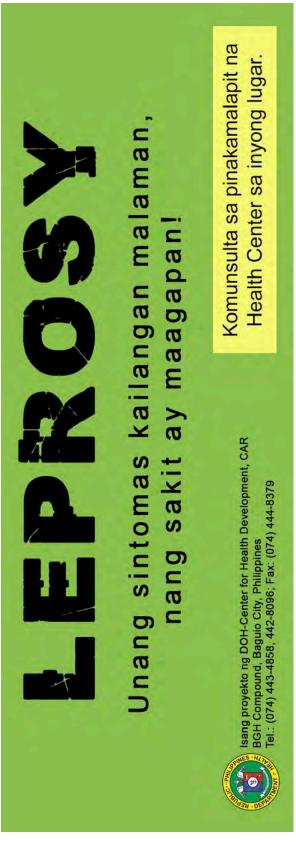
- use "panang-sagid" instead of "panang-eggem"

- use "ag usar ti agas tapnu haanen maka alis" or "tapnu haan nga kumaro" instead of "nu haan ag agas"

- delete "iti manu nga domingo" clause

- use "ma awan ti panang rikna"

- use simple Ilocano



STICKER (1st Prestest round)

ROUND 1 PRETEST SUMMARY RESULTS

Material:Poster 1Date: August 30-31, 2012Region/Location:Bineng, La Trinidad and BSUInterviewer(s): JTT/DBA

Image/Message Number/Code	Code Interviewed Suggested Changes					
IMAGE	13	Show whole personindicate reason for disability				
TEXT	13	 use Ilocano message of text not enough the material is not enough use Ilocano (though not "deep" Ilocano) brief information about leprosy should be included, like symptoms preventive measures should be included 				

Material:	Poster 2	Date: August 30-31, 2012	
Region/Locat	<i>ion:</i> <u>Bineng, L</u>	a Trinidad and BSU	Interviewer(s): <u>JTT/DBA</u>

Image/Message Number/Code	Total Interviewed	Suggested Changes
IMAGE(s)	13	 Emphasize early symptoms language in Ilocano show whole body and emphasize symptoms indicate sequence
TEXT	13	 - use color - check words - "sikno" and "pantal" not understood, "marka" preferred - "nalabagga" should be spelled as "nalabbaga" - impose a comparison of symptoms against normal skin - font should be clear - indicate name of drug - emphasize symptoms

Material:LeafletDate: August 30-31, 2012Region/Location:Bineng, La Trinidad and BSUInterviewer(s): JTT/DBA

Image/Message Number/Code	Total Interviewed	Suggested Changes
IMAGE(s)	13	Make the pictures clearer; the circle should be colored red with a caption below it; make the x-marks and check marks clear and readable - circle better than "X" marks, "X" means wrong - revise skin patch without hair growth
TEXT	13	 confusing medication facts not that important concentrate on ways to reduce complications "maysa wenno sumurok" clause confusing, directly mention presence of skin patches. "baeng," "haching" preferred use "panang-sagid" instead of "panang-eggem" use "ag usar ti agas tapnu haanen maka alis" or "tapnu haan nga kumaro" instead of "nu haan ag agas" delete "iti manu nga domingo" clause use "ma awan ti panang rikna" use simple Ilocano

Material:StickerDate: August 30-31, 2012Region/Location:Bineng, La Trinidad and BSUInterviewer(s): JTT/DBA

Image/Message Number/Code	Total Interviewed	Suggested Changes
TEXT	-	Change language into Ilocano

PRETEST ROUND 2

The IEC materials were revised after incorporating recommendations from the first pretest. The IEC materials were then pretested for the second round in Bangued, Abra on September 7-8, 2012. Results from the second pretest are also shown in tables in the following pages.

Pretest Background Sheet (Individual)

Topic:Leprosy IEC MaterialsDate: 07-08 Sept.Pretest Round: 2Region/Location:Bangued, AbraInterviewer(s): JTT/DBA/FDL

Resp. No.	Education	al Level	Sex		Age	Heard about leprosy before?		
	Low-literate	Literate	M	F		Yes	No	
1. abra leprosy nursing attendant		1	/		50	/		
2. pastoral center caretaker		1		/	35	/		
3. wife of ex-barangay captain		1		/	52	/		
4. park lady with child		1		/	30	/		
5. sister of respondent #4		1		/	20	/		
6. old lady	/			/	60	/		
7. man in municipal hall (big)		/	/		51	/		
8. man in municipal hall (thin)		/	/		41	/		
9. man in municipal hall (left before interview was over)			/			/		
10. green valley owner		/	/		72	/		
Total	1	9	5	5		10		

Pretest Background Sheet (Group)

<i>Topic:</i> <u>Leprosy IEC Materials</u> <i>Region/Location:</i> Bangued, Abra	Date: 07-08 Sept. Facilitator and Note				
Description of group (Notes)		S	ex	lep	l about rosy ore?
		#M	# F	Yes	No
1. Middle-aged men in barangay Zone 6,	Bangued, Abra	6	0	6	0
2. Nursing students studying at Abra Vall	ey College (AVC)	1	3	4	0
Total		7	3	10	0

TI KETONG KET MAAGASAN!

Haan tayo isuda nga adayuan, tulungan tayo isuda nga agpakonsulta iti asideg a health center.

> "LIBRE" ti agas a Multi-Drug Therapy(MDT) iti asideg a health center ti barangay yo!

DOH-Center for Health Development, CAR BGH Compound, Baguio City, Philippines Tel.: (074) 443-4858, 442-8096 Fax: (074) 444-8379

POSTER 1 (2nd pretest round)

Pretest Data Sheet (Poster1 – literate)

Topic: <u>Leprosy IEC Materials</u> *Region/Location:* Bangued, Abra

Date: 07-08 Sept. Pretest Round: 2 Interviewer(s): JTT/DBA/FDL

	About images	nagesWhat do youWhat do youWhat do thewords mean toyou? Message?	about the picture and/or words? Do words match pictures?	What would you change?		Revise Picture		vise ext
Res. No.	What do you see?			(Confusing, not understandable ideas or sentences)	Yes	No	Yes	No
1	(the respondent is the owner of the photo)	- powerful message	-the (faces in the) picture should be blurred -acknowledgement for the owner of the picture -the text are ok, readable -haan ngata nga makaabog -apai nga green -show before and after treatment	-change leprosy to kukutel -"adayuan" should be "adaywan" -"haan" can be "saan" -"isuda" should "ida" -remove "asideg" and "ti barangay yo" -change Philippines to CAR in the DOH banner		/	/	
2	-agag-agas -ada sakit na -kasla nauram -medyo agadayo da	-maawatan	-mayat lang met	-none		/		/
3	-indanun da ti agas -	-ok	-ok	-none		/		/
4	Nagpakonsulta	- Ada libre nga agas - haan nga makaasideg dagidiay ada adayu	-no comment	-no comment		/		/
5	- Nagpakonsulta - mapan house to house	- no comment	- no comment	- no comment		/		/
7	- ada sakit ti nakutong nga tao	- no comment	Ok	 mas karkaro nga picture ti ipakita maiemphasize diay agsakit 	/			/
8	 sakit ti kudil agwarwaras relief goods 	- maagasan	Not matching	- ifocus diay patient	/			/
9	- diabetic	- haan tayu adaywan/illemeng - ipakita nga dagus	Not matching	- improve pictures	/			/
10	-ada an-anayen na nga tao	-haan a liklikan jay tao -haan a makaalis	-mayat tapnu mabuteng ti tao nu mainformaran	-no comment		/		/

Pretest Data Sheet (Poster1 – low-literate)

Topic: <u>Leprosy IEC Materials</u> *Region/Location:* Bangued, Abra Date: 07-08 Sept. Pretest Round: 2 Interviewer(s): JTT/DBA/FDL

	<u> </u>	What would you change?	Revise Picture		Rev Te			
Res. No.	What do you see?	What do the words mean to you? Message?	and/or words? Do words match pictures?	(Confusing, not understandable ideas or sentences)	Yes	No	Yes	No
6	- Inikkan na agas - medical mission	 "awan met ti libre nga agas idiay health center" agkukutel different - 	No comment	No comment		/		/

Summary of Group Pretest Results (Poster1)

	<i>v</i> 1	(
Topic: Leprosy Poster 1		Date: 07-08 Sept.	Pretest Round: 2
Region/Location: Bangued,	Abra	# of Groups: 2	# of Participants: 10

Questions

1. What is/are the illustration/s trying to convey?

-agas

-skin disease

-libre ti gamot

-houseteaching

-ania ti purpose apai nga nacoveran jai mata na?

2. (*Text shown*) What does the text mean, in your own words? -imbag a dagita ta kayat da nga maagasan, jay daduma ket madida

-ok

3. Do the words match the pictures? Why or why not? -Yes

4. Are there any words in the text you do not understand? Or words that you think others might have trouble reading or understanding? Which ones? (If so, explain the meaning and ask respondents to suggest other words that can be used to convey that meaning.) -No comment

5. Are there sentences or ideas that are not clear? (If so, have respondents show you what they are. After explaining the intended message, ask the group to discuss better ways to convey the idea.)

-No comment

6. Do you think the material is asking you to do anything in particular? What? Any overall information that you learned from seeing this material? -No comment

7. What can be done to make this material better? Further comments and suggestions? Comparisons with other materials? -No comment



POSTER 2 (2nd pretest round)

Pretest Data Sheet (Poster2 – literate)

Topic: <u>Leprosy IEC Materials</u> *Region/Location:* Bangued, Abra Date: 07-08 Sept. Pretest Round: 2 Interviewer(s): JTT/DBA/FDL

	About images What do you see?	About text	How do you feel	What would you change? (Confusing, not understandable ideas or sentences)		vise ture	Revise Text	
Res. No.		÷		Yes	No	Yes	No	
1	-kasla allergy	(comment s on the Ilocano words were solicited)	-the message is ok	 -image is better if real person -remove the "[]" -leprosy should be termed kukutel -sintumas should be sintomas -the phrase, "sintumas nu haan maagasan ti leprosy" should be epekto wenno resulta nu haan maagaasan ti leprosy -umeneg should be lumnek/lumneg -use panagbulsek for mabulag or if it can't blink then haan a makakidim -use panagkebeng ken panagrunot ti ramay -emphasize "ti apektado nga kudil" -pumuraw wenno lumabaga ti kudil nga apektado -use "haan a tubwan ti buok, haan nga aglinget ken haan a makarikna ti apektado a kudil" -use "no" instead of "nu" -haan a maala iti makan wenno lames should be haan a maala iti ania man a makan -use panangsagid iti sugat ti tao nga agkukutel -emphasize droplet infection -use the phrase:maiakar ti sakit a kukutel babaen iti panagbaen wenno 				

2	-allergy -nalabbaga -adda batik-batik na -nalitem -adda ngisngisit na	-ok lang -han met makaalis - agmayma yum (not healthy)	-ok	-ok		/		/
3	-no comment	- maawatan	-ok	-none		/		/
4	- sugat - diabetes - aggagatel - anemic	- skin disease - worse symtpoms	- claro	- no comment	/			/
5	- aglukmeg nga sugat - diabetic	- no comment	- no comment	- no comment		/		/
7	- diperensya	- no comment	Ok	- enlarge font		/	/	
8	- diperensya	- no comment	Ok	- make DOH logo smaller		/	/	
9								
10	-ada nagdumaan na	-ok	ok	none		/		/

Pretest Data Sheet (Poster2 – low-literate)

Topic: Leprosy IEC Materials *Region/Location:* Bangued, Abra Date: 07-08 Sept. Pretest Round: 2 Interviewer(s): JTT/DBA/FDL

	About images	About text	about the picture and/or words? Do	What would you change? (Confusing, not understandable ideas or sentences)	Revise Picture		Revise Text	
Res. No.	What do you see?	What do the words mean to you? Message?			Yes	No	Yes	No
6	Agkukutel	- sakit ti managbasol	- kabutbuteng		/			/

Summary of Group Pretest Results (Poster2)

Topic: Leprosy Poster 2	Date: Sept 07-08, 2	2012 Pretest Round: 2
Region/Location: Bangued, Abra	# of Groups: 2	# of Participants: 10
	Questions	
1. What is/are the illustration/s trying a	to convey?	
-skin disease		
-lumalaing		
-kaasi		
-kaaryek ti daduma		

2. (*Text shown*) What does the text mean, in your own words? -haan a makaalis

-ok

3. Do the words match the pictures? Why or why not? -ok

4. Are there any words in the text you do not understand? Or words that you think others might have trouble reading or understanding? Which ones? (If so, explain the meaning and ask respondents to suggest other words that can be used to convey that meaning.) -agag-agas should be used

-nakadilat was clarified as nakalukat

-agrunrunot should be used

5. Are there sentences or ideas that are not clear? (If so, have respondents show you what they are. After explaining the intended message, ask the group to discuss better ways to convey the idea.)

-maala da met

-ok

6. Do you think the material is asking you to do anything in particular? What? Any overall information that you learned from seeing this material. – no comment

7. What can be done to make this material better? Further comments and suggestions? *Comparisons with other materials?* – no comment



• TI LEPROSY WENNO KETONG KET SAKIT A GAPUANAN TI

Ania ti leprosy?

MIKROBYO NGA MYCOBACTERIUM LEPRAE.

TI LEPROSY KET APEKTARANNA TI KUDIL KEN UR-URAT

DAYTOY KET MAIYAKAR BABAEN ITI PANANGLANG-AB

KASANO MAIYA

ri LEPROSY?

TI RAMAY KEN SAKA.

TI PARSIAK (DROPLETS) A NAGGAPU ITI UYEK WENNO

BAEN TI TAO NGA ADDAAN TI LEPROSY SAAN NGA

AGAG-AGAS.

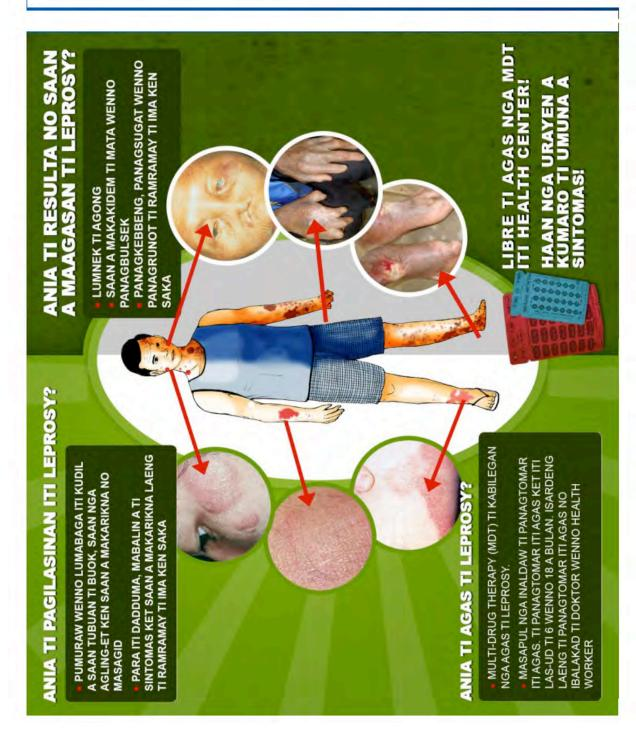
NGEM TI LEPROSY KET SAAN A NALAKA A MAIYAKAR.

MAALA DAYTOY ITI NABAYAG WENNO NASINGED A PANNAKIKABKABALAY, PANNAKIKADUA WENNO PANAKIPULAPOL ITI TAO NGA ADDAAN LEPROSY.

LEAFLET FRONT (2nd pretest round)

adda leprosyna a madi pay agag-agas

M. leprae ti baen wenno uyek ti tao nga



PROSY

Ξ

LEAFLET INSIDE (2nd pretest round)

30

Pretest Data Sheet (Leaflet – literate)

Topic: <u>Leprosy IEC Materials</u> *Region/Location:* Bangued, Abra

Date: 07-08 Sept. Pretest Round: 2 Interviewer(s): JTT/DBA/FDL

	About images What do you see?	About text What do the words mean to you? Message?	How do you feel about the picture and/or words? Do words match pictures?	What would you change?		vise ture	Revise Text	
Res. No.				(Confusing, not understandable ideas or sentences)	Yes	No	Yes	No
1	-madre nga agpapakonsulta	(comments on the texts were given)	-kurang jai pix -show someone coughing (source) and a receiver -emphasize rod shape of bacteria -caption should be near the circle -the circle should be colored red	Use the following: -aggapu iti mikrobyo -kasano -parshak instead of patak -haan nga kompleto wenno han pai nga agagagas (nag- agagas) -kaabayko -haan nga maiakar iti kaaduwan ti tattao. Maala daytoy babaen ti nasinged ken nabayag a panakibalay wenno pankikadwa ti tao nga agkukutel -napudaw wenno nalabaga nga paset ti kudil -masagid is one word -umuna a sintomas ti leprosy -agkabbeng ken agrunot dagiti ramramay ti ima ken saka -masapol nga inaldaw a panagtumar -tapnu maagasan -include duration of treatment				
2	-aguuyong -nagbaen -madi jai sang- aw na -doktor ken madre	-ok lang -makaalis gayam nu han nga agagas	-ok lang	-none		/		/
3	-ag-exercise - agpannateng/agu yek	-agpakonsulta	-maawatan	-none		/		/

	-virus							
4	- agpanpanunot - agbabaeng - haan maagasan - late symptoms	- no comment	- ag it ited ti agas	- no comment		/		/
5	-agususar ti agas allergy - napuno sugar ti bagi na	- no comment	- no comment	- no comment		/		/
7	 healthy ka ba? virus haching 	Ok	Ok	Fonts small	/		/	
8	- flexing muscle - agap apa - haching	Ok	One has to have strong resistance		/		/	
9								
10	-I'm strong and healthy (picture) -aguy-uyek -ada sakit na -madre nga agtultulag da	-good with information	-image is not understood if not read -x-marks are not understood -check marks are not readable	-the skin should be made clear	/		/	

Pretest Data Sheet (Leaflet – low-literate)

Topic: <u>Leprosy IEC Materials</u> *Region/Location:* Bangued, Abra Date: 07-08 Sept. Pretest Round: 2 Interviewer(s): JTT/DBA/FDL

	About images	About text	about the picture and/or words? Do words match pictures?	What would you change? (Confusing, not understandable ideas or sentences)	Revise Picture		Revise Text	
Res. No.	What do you see?	What do the words mean to you? Message?			Yes	No	Yes	No
6	 naparalyze sneezing not understood agas kanser 		Ok		/			/

Summary of Group Pretest Results (Leaflet) *Date:* Sept 07-08, 2012 **Pretest Round:** 2 **Topic:** Leprosy Leaflet Region/Location: Bangued, Abra # of Groups: 2 # of Participants: 10 **Ouestions** 1. What is/are the illustration/s trying to convey? -agpanpanunot -napigsa a tao -nagbaen -napan jai muteg jai kadwa na -mikrobyo/ virus -airborn a panagalis ti sakit -aginalis ti mikrobyo -continuous coughing -effect ti leprosy -severe symptoms 2. (Text shown) What does the text mean, in your own words? -maawatan

3. Do the words match the pictures? Why or why not? -emphasize early signs

4. Are there any words in the text you do not understand? Or words that you think others might have trouble reading or understanding? Which ones? (If so, explain the meaning and ask respondents to suggest other words that can be used to convey that meaning.) -they mentioned (assumed) that people in the "ili" are aware of what is leprosy -use agag-agas


-maalisanak is one word

5. Are there sentences or ideas that are not clear? (If so, have respondents show you what they are. After explaining the intended message, ask the group to discuss better ways to convey the idea.)

- there were clarifications and questions on how leprosy is transferred -umeneg ti agong ket sabali ti kayat na sawen (confusing)

6. Do you think the material is asking you to do anything in particular? What? Any overall information that you learned from seeing this material

7. What can be done to make this material better? Further comments and suggestions? Comparisons with other materials?



STICKER (2nd pretest round)

Pretest Data Sheet (Sticker – literate)

Topic: <u>Leprosy IEC Materials</u> *Region/Location:* Bangued, Abra

Date: 07-08 Sept. Pretest Round: 2 Interviewer(s): JTT/DBA/FDL

Res. No.	How do you feel about the picture and/or words? Do	What would you change? (Confusing, not understandable ideas or sentences)		vise ext
	words match pictures?		Yes	No
1	-Ok -pumuraw wenno lumabaga a paset ti kudil ken haan (sticker #2 is preferred) makarikna -why is the color yellow and then orange -kukutel (leprosy) -maagasanen ti leprosy -agpakonsulta itan iti health center -ok none		/	
2	-ok (sticker #2 is preferred)			/
3	-ok (sticker #2 is preferred)	none		/
4	-	-		
5	-			
7	Ok	Ok		/
8	Ok	ok		/
9				
10	Ok; attracting	-how to know if it is leprosy?	/	

Pretest Data Sheet (Sticker – low-literate)

Topic: Leprosy IEC Materials *Region/Location:* Bangued, Abra

Date: 07-08 Sept. *Pretest Round:* 2 *Interviewer(s):* JTT/DBA/FDL

Res	What do the words mean to you? What's the message	What would you change? (Confusing, not understandable ideas or sentences)		ise xt
No.			Yes	No
6	Ok	Ok		/

Summary of Group Pretest Results (Sticker)

Topic: Leprosy Sticker	Date: Sept 07-08, 2	2012 Pretest Round: 2
Region/Location: Bangued, Abra	# of Groups: 2	# of Participants: 10
Questions		
1 What does the text mean in your own words?		

1. What does the text mean, in your own words? -ok

2. Are there any words in the text you do not understand? Or words that you think -maawatan

-haan makarikna is confusing

-napudaw can be replaced with agpurpuraw

-nalabaga can be replaced with aglabaga

ROUND 2 PRETEST SUMMARIES

Material:Poster 1Date: September 7-8, 2012Pretest Round: 2Region/Location:Bangued, AbraInterviewer(s): FDL/JTT/DBA

Image/Message Number/Code	Total Interviewed	Suggested Changes
IMAGE	20	The faces of other people should be blurred; emphasize/focus on the sick person (patient)
TEXT	20	 Change the following words: -adayuan to adaywan -isuda to ida - add "CAR" in address Remove "asideg" and "ti barangay yo"

Material:	Poster 2	Date:	September 7-8, 2012	Pretest Round: 2
Region/Locat	ion: Bangued,	<u>Abra</u>	Interviewer(s): <u>FDL/</u>	JTT/DBA

Image/Message Number/Code	Total Interviewed	Suggested Changes
IMAGE(s)	19	-Lessen coloration of symptoms on drawing -make DOH logo smaller
TEXT	19	 -enlarge font -remove the "[]" -sintumas should be sintomas -the phrase, "sintumas nu haan maagasan ti leprosy" should be "epekto wenno resulta nu haan maagaasan ti leprosy" -umeneg should be lumnek/lumned -use panagbulsek for mabulag or if it can't blink then haan a makakidim -use panagkebeng ken panagrunot ti ramay -emphasize "ti apektado nga kudil" -pumuraw wenno lumabaga ti kudil nga apektado -use "haan a tubwan ti buok, haan nga aglinget ken haan a makarikna ti apektado a kudil" -use "no" instead of "nu" -haan a maala iti ania man a makan -use panangsagid iti sugat ti tao nga agkukutel -emphasize droplet infection -use the phrase:maiakar ti sakit a kukutel babaen iti panagbaen wenno

Material: Lea Region/Location: Image/Message Number/Code		Date: September 7-8, 2012 Pretest Round: 2 Interviewer(s): FDL/JTT/DBA Suggested Changes
Nullibel/Code	Intervieweu	Make the pictures clearer; the circle should be
IMAGE	19	colored red with a caption below it; make the x- marks and check marks clear and readable
TEXT	19	Use the following: -aggapu iti mikrobyo -kasano -parshak instead of patak -haan nga kompleto wenno han pai nga agagagas (nag-agagas) -kaabayko -haan nga maiakar iti kaaduwan ti tattao. Maala daytoy babaen ti nasinged ken nabayag a panakibalay wenno pankikadwa ti tao nga agkukutel -napudaw wenno nalabaga nga paset ti kudil -masagid is one word -umuna a sintomas ti leprosy -agkabbeng ken agrunot dagiti ramramay ti ima ken saka -masapol nga inaldaw a panagtumar -tapnu maagasan -include duration of treatment; -The skin should be clear; - Enlarge font

Material: <u>Stic</u>		September 7-8, 2012 Pretest Round: 2
<i>Region/Location:</i> Bangued, Abra <i>Interviewer(s):</i> FDL/JTT/DBA		
Image/Message	Total	
Number/Code	Interviewed	Suggested Changes
TEXT	19	Suggestions include: -pumuraw wenno lumabaga a paset ti kudil ken haan makarikna -maagasanen ti leprosy -agpakonsulta itan iti health center

REFERENCES

- Pathfinder International (n.d.). Straight to the point evaluation of IEC materials. Retrieved August 2012 at: <u>http://www.pathfinder.org/publications-</u> tools/pdfs/Straight-to-the-Point-Evaluation-of-IEC-Materials.pdf
- Program for Appropriate Technology in Health (PATH) (2001). Immunization and Child Health Materials Development Guide. Bill and Melinda Gates Children's Vaccine Program. Retrieved August 2012 at: <u>http://www.who.int/immunization_training/resources/en/CVP-Materials-</u> Development-Guide.pdf
- Reproductive Health Response in Crises Consortium (RHRC Consortium) (n.d.). Module 10 in a series of 10. Information, Education, and Communication in Comprehensive Reproductive Health Programs. Retrieved August 2012 at: http://www.rhrc.org/resources/finmanual/FinManual_module10.pdf

PRE-TEST ROUND 3

The IEC materials were revised for the second time after incorporating recommendations from the 2nd pretest. The third version (not shown in this manuscript) of the IEC materials was then pretested to 10 Cordilleran students of the University of the Cordilleras on September 14, 2012. In addition, comments for the third version of IEC materials were also given by Mrs. Rosella Camte-Banhi, Health Education Promotion Officer (HEPO) of DOH-CAR Center for Health Development (CHD), and Ms. Helen Tiwaken, Regional Leprosy Coordinator (RLC), DOH-CAR, CHD.

Inputs from this third pretest round were the basis for the fourth version of leprosy IEC materials shown in the following pages:

LIBRE TI/AGAS NGA MULTI DRUG THERAPY (MDT)

KETONG KET

AGASA

SAANTAYO NGA ADAYWAN TI TAO NGA'ADDAAN KETONG. KETDI, TULUNGANTAYO IDA NGA AGPAKONSULTA' ITI HEALTH CENTER.



DOH - Center for Health Development (CHD), CAR BGH Compound, Baguio City, Philippines Tel.: (074) 442-8096 to 97 Fax: (074) 444-5255



Impormasyon maipanggep ti leprosy:

- Saan a matawid
- Saan a maala iti aniaman a makan
- Saan a maala iti pagdigosan wenno paglanglangoyan
- Saan a maaala iti panangsagid ti sugat iti tao nga addaan leprosy
- Saan a nalaka nga maiyakar ti leprosy (ketong) iti kaaduan a tattao. Maiyakar daytoy no nabayag a nakadendenna wenno nakabkabalay ken nakadkadua ti tao nga addaan leprosy a madi pay agag-agas
- Saan a makaakar ti tao a addaan leprosy nga agag-agas ti Multi Drug Therapy (MDT)
- Panagtomar ti MDT ti sigurado ken pinaka-epektibo nga agas.

MAAGASAN TI LEPROSY!

Agpakonsulta a dagus iti health center no makita dagiti umuna a sintomas



DOH - Center for Health Development (CHD), CAR BGH Compound, Baguio City Tel Number: (074) 442-8096 to 97 Fax: (074) 444-5255

20

ANIA TI LEPROSY?

- Ti leprosy (ketong) ket sakit ti kudil a gapuanan ti <u>mikrobyo</u> nga Mycobacterium leprae
- Apektaranna ti kudil ken ur-urat ti ramay ken saka

Kasano a maiyakar ti leprosy?

- Daytoy ket maiyakar babaen iti pananglang-ab ti parsiak (droplets) a naggapu iti uyek wenno baen (sneeze) ti tao a addaan leprosy nga madi pay agag-agas
- Ngem saan a nalaka nga maakaran. Maala daytoy iti nabayag ken nasinged (close-contact) a pannakikabkabalay, pannakikadkadua wenno pannakipulpulapol iti tao nga addaan leprosy nga madi pay agag-agas



Mycobacterium leprae ti baen (sneeze) wenno uyek ti tao nga adda leprosyna a madi pay agag-agas

ANIA TI PAGILASINAN ITI LEPROSY?

Pumuraw wenno lumabaga a paset (lesion or patch) iti kudil:

- a saan tubuan ti buok;
- a saan nga aglinget; ken saan a makarikna no

masagid

10

Para iti dadduma, mabalin a ti sintomas ket saan a makarikna laeng ti ramramay ti ima ken saka

ANIA TI RESULTA NO SAAN A MAAGASAN TI LEPROSY?

Lumnek ti agong Saan a makakidem ti mata wenno panagbulsek (blindness) • Panagkebbeng (claw or curl) ti ramramay ti ima ken saka. • Panagsugat wenno

anagsugat wenno panagrunot ti ramramay ti ima ken saka.

I ACAS TI LEPROSY?

05/

PROSY

MULTI-DRUG THERAPY (MDT) ti kabilegan (efficient) nga agas ti lepro Masapul nga inaldaw ti panagtomar iti agas. Ti panagagas ket las-ud (lasts) ti 6 wenno 12 a bulan. Isardeng laeng ti panagtomar iti agas no ibalakad/ipasardeng ti dokto

isardeng iaeng u panagtomar iu agas no ipalakad/ipasardeng wenno health worker. LIBRE ti agas nga MDT iti health center!

0000000

0000000

